

# **ISSUER IN-DEPTH**

22 March 2021



#### **RATINGS**

#### SpareBank 1 SR-Bank ASA

LT Senior Unsecured	A1
LT Bank Deposits	A1
Baseline Credit Assessment	baa1
LT CR Assessment	A1(cr)
ST CR Assessment	P-1(cr)

#### SpareBank 1 SMN

LT Senior Unsecured	A1
LT Bank Deposits	A1
Baseline Credit Assessment	baa1
LT CR Assessment	A1(cr)
ST CR Assessment	P-1(cr)

# SpareBank 1 Ostlandet

LT Senior Unsecured	Aa3
LT Bank Deposits	Aa3
Baseline Credit Assessment	a3
LT CR Assessment	Aa3(cr)
ST CR Assessment	P-1(cr)

#### SpareBank 1 Nord-Norge

LT Senior Unsecured	Aa3
LT Bank Deposits	Aa3
Baseline Credit Assessment	a3
LT CR Assessment	Aa3(cr)
ST CR Assessment	P-1(cr)

#### **Analyst Contacts**

Effie Tsotsani +44.20.7772.1712

AVP-Analyst
effie.tsotsani@moodys.com

Mattias Eric Frithiof +46.8.5179.1264 AVP-Analyst mattias.frithiof@moodys.com

Katarzyna +44.20.7772.1047 Szymanska Associate Analyst

# SpareBank 1 SR-Bank, SpareBank 1 SMN, SpareBank 1 Ostlandet, SpareBank 1 N-N

SpareBank 1 Alliance banks' 2020 profitability remains above EU banks' average, despite higher provisions

On February 11 2021, the four biggest lenders in Norway's SpareBank 1 Alliance (SpareBank 1 SR-Bank, SpareBank 1 SMN, SpareBank 1 Ostlandet) reported a 28.5% year-on-year decline in their combined net profit for 2020. Despite net profits decreasing by almost one third, the banks' average return on equity of 9.8% remained significantly above that of their European peers. Moreover provisions in most cases fell in Q2 and Q3, indicating that a recovery is on the way during 2021 as provisions reach pre-pandemic levels. The deterioration reflected a surge in COVID-19-related loan loss provisions during the first quarter, as well as low oil prices and margin pressure as a result of cuts in the central bank interest rate. Pandemic-related government support, which helped Norway maintain a relatively strong economic performance, provided some counterbalancing uplift.

Combined net profit drops, but returns still compare well internationally. The banks' combined profit fell to NOK6.9 billion (€683 million) in 2020 from NOK 9.6 billion the previous year. However, their average return on equity (RoE) of 9.8% remained comfortably above the EU average of 5.2% at end-2019, prior to the coronavirus outbreak. SpareBank 1 Nord-Norge was the best performing bank in the SpareBank 1 Alliance, with an RoE of 12.6%.

**Oil-exposed banks' asset quality and profitability fell furthest.** SpareBank 1 SR-Bank and SpareBank 1 SMN reported higher provisions and lower profitability than their peers. This reflects their higher exposure to the oil sector, which was hit by a sharp drop in oil prices as the coronavirus pandemic halted much economic activity. SpareBank 1 SR-Bank's profitability fell furthest during 2020, with a reported a RoE of 6.4% vs 14% in 2019. We expect both banks' performance to improve in 2021 thanks to a restructuring of their oil related portfolios and an uptick in economic activity.

**Costs decrease further.** The largest Alliance banks' superior profitability is down to their high level of efficiency which has improved further. The underlying operating costs for three out of the four alliance banks fell by at least 1% during 2020, while efficiency ratios (excluding one-offs) improved by at least 0.4%. SpareBank 1 Nord-Norge achieved the biggest improvement, with its adjusted efficiency ratio declining by 1.1% to 43.7%. We expect efficiency to improve further as the banks implement cost cutting plans.

**Capital ratios remain robust.** The four banks' Common Equity Tier 1 (CET1) ratio reached an all-time high in 2020, reinforcing our view that their loan loss absorption capacity is robust. SpareBank 1 SR-Bank and SpareBank 1 SMN both had a CET1 ratio of 18.3% at end 2020, the highest of the peer group.

# Combined net profit drops but returns still compare well internationally

On 11 February 2021, the SpareBank 1 Alliance's four largest members – SpareBank 1 SR-Bank (SR-Bank), SpareBank 1 SMN, SpareBank 1 Ostlandet and SpareBank 1 Nord-Norge – reported a combined net profit of NOK6.9 billion (€683 million) for 2020, down 28.5% compared with 2019. Despite net profits decreasing by almost one third, the banks' average return on equity of 9.8% remained significantly above that of their European peers. Moreover provisions in most cases fell in Q2 and Q3, indicating that a recovery is on the way during 2021, as provisions reach pre-pandemic levels.

The decline primarily reflects a significant increase in loan loss provisions as the banks revised their expected credit losses higher in response to Norway's coronavirus-induced economic slowdown.

The reported figures for all four banks include one-off contributions in both 2019 and 2020 from the 2019 merger of the SpareBank 1 Alliance's insurance subsidiary, Fremtind Forsikring AS, with Norway's DNB Bank. Since these contributions were larger in 2019 than in 2020, the banks' 2020 earnings excluding one-offs were down by a more moderate 27.6%. Their underlying average return on equity (RoE) of 8% remained comfortably above the European Union (EU) average of 5.2% at end-2019, before the coronavirus outbreak.

SpareBank 1 Nord-Norge was the best performing bank in the SpareBank 1 Alliance in 2020, with profits down by only 10% during the year, and an RoE of 10% excluding one offs. The bank's reported RoE was 12.6%, in-line with its long-term target of at least 12%. During 2020, the bank reinforced its position as the dominant bank in northern Norway for retail and SME loans, despite strong competition.

Exhibit 1

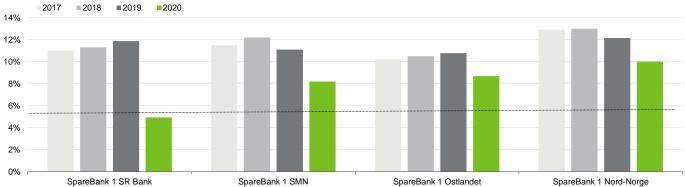
Net profits declined during 2020 due to higher provisions in the first half of the year...
(Net income, NOK million)



<sup>\* 2019</sup> and 2020 reported figures are net of the one-off contribution of Fremtind Forsikring AS Source: Company reports, Moody's Investors Service

This publication does not announce a credit rating action. For any credit ratings referenced in this publication, please see the ratings tab on the issuer/entity page on www.moodys.com for the most updated credit rating action information and rating history.

Exhibit 2 ...but return on equity remains above the pre-coronavirus EU average of 5.2% (Return on Equity, %)



<sup>\*2019</sup> and 2020 reported figures are net of the one-off contribution of Fremtind Forsikring AS Source: Company reports, Moody's Investors Service

# Oil-exposed banks' asset quality and profitability fell furthest

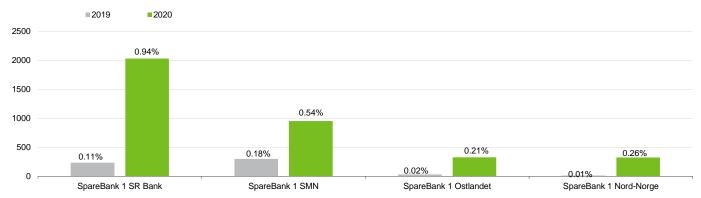
SR-Bank's profitability fell furthest during 2020, with its adjusted RoE more than halving to 4.9% from 11.9% in 2019. The decline reflected a sharp increase in provisions to 0.94% of gross loans from just 0.11% the previous year. The bulk of the bank's loan losses relate to its oil & gas and offshore lending book, which includes some of the bank's largest borrowers. Although the bank has actively reduced its exposure to these sectors, which were hit hard in 2020 by a coronavirus-driven slump in oil prices, they still accounted for approximately 3% of its total gross loans at the end of 2020.

SpareBank 1 SMN reported the second highest level of loan losses at 0.54% of gross loans (up from 0.18% in 2019), of which more than half related to the oil and offshore sector. Unlike its peers, the bank booked higher provisions in Q3 and Q4 than in the first half of the year, reflecting credit losses related to specific corporate clients. Nevertheless, SpareBank 1 SMN reported an RoE of 8.2% (adjusted for one offs) for the year, reflecting strong fee and commission income from "product companies" – specialist subsidiaries offering feebased services such as accounting.

Credit losses at SpareBank 1 Ostlandet and SpareBank 1 Nord-Norge were largely model-generated rather than linked to specific borrower defaults. As a result we expect the banks to release some of the associated provisions over the next 12-18 months. Loan losses for both of these banks remained quite low in 2020 at 0.21% and 0.26% of gross loans respectively, but were still up from the very low levels reported in 2019.

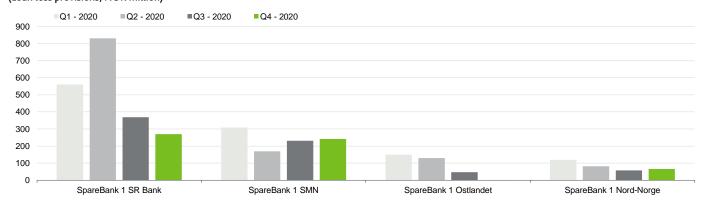
We expect the banks' performance to improve in 2021, as oil-related exposures have been restructured and the sector benefits from a pick up in overall economic activity.

Exhibit 3
Provisions were higher for the Alliance banks with exposure to the oil and offshore sector...
(Loan loss provisions, NOK million)



<sup>\*</sup> percentage figures represent loan losses as % of gross loans including loans transferred to the covered bond companies. Source: Company Reports, Moody's Investors Service

Exhibit 4 ...but provisions also varied amongst quarters (Loan loss provisions, NOK million)



Source: Company Reports, Moody's Investors Service

#### Costs decrease further

The underlying operating costs for three out of the four alliance banks fell by at least 1% during 2020, reinforcing their already strong cost to income (efficiency) ratios. We expect efficiency ratios to improve further for all four banks as they push through cost cutting initiatives and increase earnings generation through their product companies. Ongoing investments in digitalization will partly offset these efficiency gains.

SR-Bank achieved the biggest efficiency improvement in 2020, with costs falling 3.7%. However, the bank's reported efficiency ratio increased marginally by 0.4% to 38.3% due to lower income and higher level of one-offs in 2019. Net of one off income items, the bank's efficiency ratio improved by 0.3% during 2020 to 40.5%, from 40.8%, despite lower revenues highlighting the bank's efforts towards tight cost control. The majority of SR-Bank's cost savings came from lower employee bonus payments, in line with its reduced profitability, as well as a coronavirus-related drop in staff travel expenses.

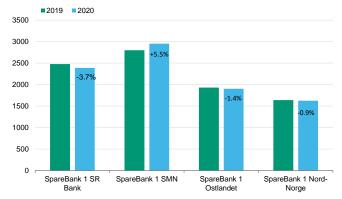
SpareBank 1 Nord-Norge's costs fell by almost 1% in 2020, while its underlying efficiency ratio (net of one income offs) improved by 1.1 percentage points to 43.7%. The bank has announced the closure of 16 of its 35 branches in northern Norway, targeting annual savings of approximately NOK 40 million. The bank also plans to transfer another 4 branches to Helgeland Sparebank, which it has formed a strategic partnership with<sup>1</sup>

In contrary to its alliance peers, SpareBank 1 SMN's costs increased by 5.5% during 2020, reflecting wage growth, higher digitalization costs and reorganisation costs, resulting into an increase to its efficiency ratio by 1.7% to 47%. SpareBank 1 SMN has launched an

efficiency drive designed to cut annual costs by NOK200 million through a simplified distribution structure and better co-ordination of support functions. The plan will lead to a reduction in the number of full time employees in 2021. Net of reorganisation provisions expenses grew more moderately by 2.7%. The bank's efficiency ratio net of one off items improved by 0.6% at 48.3%.

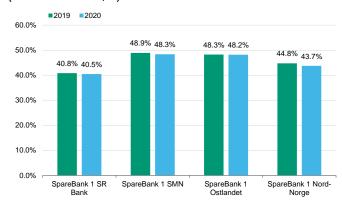
Exhibit 5

Costs decreased further for most of the large Alliance banks...
(Total operating costs, NOK million)



Source: Company Reports, Moody's Investors Service

Exhibit 6
...resulting into improved efficiency ratios
(Cost to Income ratio, %)



\*reported figures are net of the one-off contribution of Fremtind Forsikring AS Source: Company Reports, Moody's Investors Service

# Capital ratios remain robust

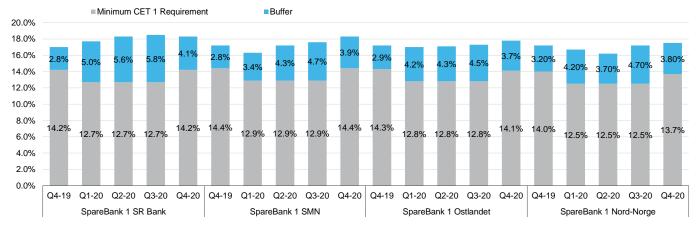
All four banks reported capital buffers significantly above both regulatory requirements and their own targets. Their capital cushions have widened as a result of a reduction in minimum regulatory requirements in response to the coronavirus outbreak, with the countercyclical buffer falling to 1% from 2.5%. Although Norway's central bank will not consider increasing the buffer requirement until the end of the first quarter of 2021, the systemic buffer rose by 1.5% to 4.5% in December 2020, brining minimum capital requirements to pre-crisis levels.

At the end of 2020, SR-Bank and SpareBank 1 SMN reported the highest core equity tier 1 (CET 1) ratio of 18.3%, 4.1 and 3.9% percentage points respectively above the regulatory minimum levels of 14.2% and 14.4%.

We expect the larger SpareBank 1 Alliance banks to maintain very strong buffers in the months ahead, given the persistently uncertain operating environment and our expectation that they will comply with regulatory guidance. Our view takes into account the banks' upcoming dividend payments, which are in line with regulatory guidance.

In January 2021, Norway's Ministry of Finance lifted a nine-month dividend suspension put in place during the coronavirus pandemic, but said it expects banks to keep total dividends within a maximum of 30% of cumulative annual profits for the years 2019 and 2020 until 30 September 2021.

Exhibit 7
The banks have a significant capital cushion over and above minimum requirements



Source: Company Reports, Moody's Investors Service

# **Peer Group:**

- » SpareBank 1 SR-Bank ASA
- » SpareBank 1 SMN
- » SpareBank 1 Ostlandet
- » SpareBank 1 Nord-Norge

## **Credit Opinions:**

- » SpareBank 1 SR-Bank ASA February 2021
- » SpareBank 1 SMN January 2021
- » SpareBank 1 Ostlandet September 2020
- » SpareBank 1 Nord-Norge September 2020

### **Endnotes**

1 https://www.moodys.com/researchdocumentcontentpage.aspx?docid=PBC\_1246141).

© 2021 Moody's Corporation, Moody's Investors Service, Inc., Moody's Analytics, Inc. and/or their licensors and affiliates (collectively, "MOODY'S"). All rights reserved.

CREDIT RATINGS ISSUED BY MOODY'S CREDIT RATINGS AFFILIATES ARE THEIR CURRENT OPINIONS OF THE RELATIVE FUTURE CREDIT RISK OF ENTITIES, CREDIT COMMITMENTS, OR DEBT OR DEBT-LIKE SECURITIES, AND MATERIALS, PRODUCTS, SERVICES AND INFORMATION PUBLISHED BY MOODY'S (COLLECTIVELY, "PUBLICATIONS") MAY INCLUDE SUCH CURRENT OPINIONS. MOODY'S DEFINES CREDIT RISK AS THE RISK THAT AN ENTITY MAY NOT MEET ITS CONTRACTUAL FINANCIAL OBLIGATIONS AS THEY COME DUE AND ANY ESTIMATED FINANCIAL LOSS IN THE EVENT OF DEFAULT OR IMPAIRMENT. SEE APPLICABLE MOODY'S RATING SYMBOLS AND DEFINITIONS PUBLICATION FOR INFORMATION ON THE TYPES OF CONTRACTUAL FINANCIAL OBLIGATIONS ADDRESSED BY MOODY'S CREDIT RATINGS. CREDIT RATINGS DO NOT ADDRESS ANY OTHER RISK, INCLUDING BUT NOT LIMITED TO: LIQUIDITY RISK, MARKET VALUE RISK, OR PRICE VOLATILITY. CREDIT RATINGS, NON-CREDIT ASSESSMENTS ("ASSESSMENTS"), AND OTHER OPINIONS INCLUDED IN MOODY'S PUBLICATIONS ARE NOT STATEMENTS OF CURRENT OR HISTORICAL FACT. MOODY'S PUBLICATIONS MAY ALSO INCLUDE QUANTITATIVE MODEL-BASED ESTIMATES OF CREDIT RISK AND RELATED OPINIONS OR COMMENTARY PUBLISHED BY MOODY'S ANALYTICS, INC. AND/OR ITS AFFILIATES. MOODY'S CREDIT RATINGS, ASSESSMENTS, OTHER OPINIONS AND PUBLICATIONS DO NOT CONSTITUTE OR PROVIDE INVESTMENT OR FINANCIAL ADVICE, AND MOODY'S CREDIT RATINGS, ASSESSMENTS, OTHER OPINIONS AND PUBLICATIONS ARE NOT AND DO NOT PROVIDE RECOMMENDATIONS TO PURCHASE, SELL, OR HOLD PARTICULAR SECURITIES. MOODY'S CREDIT RATINGS, ASSESSMENTS AND OTHER OPINIONS AND PUBLICATIONS WITH THE EXPECTATION AND UNDERSTANDING THAT EACH INVESTOR WILL, WITH DUE CARE, MAKE ITS OWN STUDY AND EVALUATION OF EACH SECURITY THAT IS UNDER CONSIDERATION FOR PURCHASE, HOLDING, OR SALE.

MOODY'S CREDIT RATINGS, ASSESSMENTS, OTHER OPINIONS, AND PUBLICATIONS ARE NOT INTENDED FOR USE BY RETAIL INVESTORS AND IT WOULD BE RECKLESS AND INAPPROPRIATE FOR RETAIL INVESTORS TO USE MOODY'S CREDIT RATINGS, ASSESSMENTS, OTHER OPINIONS OR PUBLICATIONS WHEN MAKING AN INVESTMENT DECISION. IF IN DOUBT YOU SHOULD CONTACT YOUR FINANCIAL OR OTHER PROFESSIONAL ADVISER.

ALL INFORMATION CONTAINED HEREIN IS PROTECTED BY LAW, INCLUDING BUT NOT LIMITED TO, COPYRIGHT LAW, AND NONE OF SUCH INFORMATION MAY BE COPIED OR OTHERWISE REPRODUCED, REPACKAGED, FURTHER TRANSMITTED, TRANSFERRED, DISSEMINATED, REDISTRIBUTED OR RESOLD, OR STORED FOR SUBSEQUENT USE FOR ANY SUCH PURPOSE, IN WHOLE OR IN PART, IN ANY FORM OR MANNER OR BY ANY MEANS WHATSOEVER, BY ANY PERSON WITHOUT MOODY'S PRIOR WRITTEN CONSENT.

MOODY'S CREDIT RATINGS, ASSESSMENTS, OTHER OPINIONS AND PUBLICATIONS ARE NOT INTENDED FOR USE BY ANY PERSON AS A BENCHMARK AS THAT TERM IS DEFINED FOR REGULATORY PURPOSES AND MUST NOT BE USED IN ANY WAY THAT COULD RESULT IN THEM BEING CONSIDERED A BENCHMARK.

All information contained herein is obtained by MOODY'S from sources believed by it to be accurate and reliable. Because of the possibility of human or mechanical error as well as other factors, however, all information contained herein is provided "AS IS" without warranty of any kind. MOODY'S adopts all necessary measures so that the information it uses in assigning a credit rating is of sufficient quality and from sources MOODY'S considers to be reliable including, when appropriate, independent third-party sources. However, MOODY'S is not an auditor and cannot in every instance independently verify or validate information received in the rating process or in preparing its Publications.

To the extent permitted by law, MOODY'S and its directors, officers, employees, agents, representatives, licensors and suppliers disclaim liability to any person or entity for any indirect, special, consequential, or incidental losses or damages whatsoever arising from or in connection with the information contained herein or the use of or inability to use any such information, even if MOODY'S or any of its directors, officers, employees, agents, representatives, licensors or suppliers is advised in advance of the possibility of such losses or damages, including but not limited to: (a) any loss of present or prospective profits or (b) any loss or damage arising where the relevant financial instrument is not the subject of a particular credit rating assigned by MOODY'S.

To the extent permitted by law, MOODY'S and its directors, officers, employees, agents, representatives, licensors and suppliers disclaim liability for any direct or compensatory losses or damages caused to any person or entity, including but not limited to by any negligence (but excluding fraud, willful misconduct or any other type of liability that, for the avoidance of doubt, by law cannot be excluded) on the part of, or any contingency within or beyond the control of, MOODY'S or any of its directors, officers, employees, agents, representatives, licensors or suppliers, arising from or in connection with the information contained herein or the use of or inability to use any such information.

NO WARRANTY, EXPRESS OR IMPLIED, AS TO THE ACCURACY, TIMELINESS, COMPLETENESS, MERCHANTABILITY OR FITNESS FOR ANY PARTICULAR PURPOSE OF ANY CREDIT RATING, ASSESSMENT, OTHER OPINION OR INFORMATION IS GIVEN OR MADE BY MOODY'S IN ANY FORM OR MANNER WHATSOEVER.

Moody's Investors Service, Inc., a wholly-owned credit rating agency subsidiary of Moody's Corporation ("MCO"), hereby discloses that most issuers of debt securities (including corporate and municipal bonds, debentures, notes and commercial paper) and preferred stock rated by Moody's Investors Service, Inc. have, prior to assignment of any credit rating, agreed to pay to Moody's Investors Service, Inc. for credit ratings opinions and services rendered by it fees ranging from \$1,000 to approximately \$5,000,000. MCO and Moody's Investors Service also maintain policies and procedures to address the independence of Moody's Investors Service credit ratings and credit rating processes. Information regarding certain affiliations that may exist between directors of MCO and rated entities, and between entities who hold credit ratings from Moody's Investors Service and have also publicly reported to the SEC an ownership interest in MCO of more than 5%, is posted annually at <a href="https://www.moodys.com">www.moodys.com</a> under the heading "Investor Relations — Corporate Governance — Director and Shareholder Affiliation Policy."

Additional terms for Australia only: Any publication into Australia of this document is pursuant to the Australian Financial Services License of MOODY'S affiliate, Moody's Investors Service Pty Limited ABN 61 003 399 657AFSL 336969 and/or Moody's Analytics Australia Pty Ltd ABN 94 105 136 972 AFSL 383569 (as applicable). This document is intended to be provided only to "wholesale clients" within the meaning of section 761G of the Corporations Act 2001. By continuing to access this document from within Australia, you represent to MOODY'S that you are, or are accessing the document as a representative of, a "wholesale client" and that neither you nor the entity you represent will directly or indirectly disseminate this document or its contents to "retail clients" within the meaning of section 761G of the Corporations Act 2001. MOODY'S credit rating is an opinion as to the creditworthiness of a debt obligation of the issuer, not on the equity securities of the issuer or any form of security that is available to retail investors.

Additional terms for Japan only: Moody's Japan K.K. ("MJKK") is a wholly-owned credit rating agency subsidiary of Moody's Group Japan G.K., which is wholly-owned by Moody's Overseas Holdings Inc., a wholly-owned subsidiary of MCO. Moody's SF Japan K.K. ("MSFJ") is a wholly-owned credit rating agency subsidiary of MJKK. MSFJ is not a Nationally Recognized Statistical Rating Organization ("NRSRO"). Therefore, credit ratings assigned by MSFJ are Non-NRSRO Credit Ratings. Non-NRSRO Credit Ratings are assigned by an entity that is not a NRSRO and, consequently, the rated obligation will not qualify for certain types of treatment under U.S. laws. MJKK and MSFJ are credit rating agencies registered with the Japan Financial Services Agency and their registration numbers are FSA Commissioner (Ratings) No. 2 and 3 respectively.

MJKK or MSFJ (as applicable) hereby disclose that most issuers of debt securities (including corporate and municipal bonds, debentures, notes and commercial paper) and preferred stock rated by MJKK or MSFJ (as applicable) have, prior to assignment of any credit rating, agreed to pay to MJKK or MSFJ (as applicable) for credit ratings opinions and services rendered by it fees ranging from JPY125,000 to approximately JPY550,000,000.

MJKK and MSFJ also maintain policies and procedures to address Japanese regulatory requirements.

REPORT NUMBER

1267554

**FINANCIAL INSTITUTIONS** MOODY'S INVESTORS SERVICE

### **CLIENT SERVICES**

Americas 1-212-553-1653 Asia Pacific 852-3551-3077 81-3-5408-4100 Japan **EMEA** 44-20-7772-5454

